



Ruger 10-22 See-Through Scope Base

9Full Length Base

9Short Base

INSTALLATION & USE INSTRUCTIONS


CONGRATULATIONS!

Your new *SCOPE-LINK* See-Through Scope Base for the Ruger 10-22 rifle is enclosed. *SCOPE-LINK* products provide you with the finest in state-of-the-art scope mounting capabilities and, unlike most Ruger 10-22 scope bases, permit you to use either factory or aftermarket iron sights without removing the scope base. Simply detach the scope, and the back-up iron sights can be used.

IMPORTANT:

READ THESE MATERIALS
BEFORE

MOUN YOU USE THIS PRODUCT!



The **SCOPE-LINK** 10-22 Scope Base Center Relief Cut Permits Use Of Factory Iron Sights Without Removing The Base From The Weapon. Shown With A **SIGHTLINK** Fiber-Optic Front Sight.

SCOPE-LINK products should <u>only</u> be installed by a competent gunsmith or armorer. Improper installation may result in damage to your weapon, base, or scope, and will void all warranties.

Any improper installation, alteration, adjustment, disassembly, or misuse of any' **SCOPE-LINK** product voids all warranties.

<u>Never</u> attempt to attach or detach **SCOPE-LINK** or any sight or scope to your weapon with a cartridge in the chamber. <u>Always</u> unload your weapon first.

<u>Always</u> avoid lethal situations whenever possible. Some <u>SCOPE-LINK</u> products are intended for tactical applications, to improve the capabilities of persons in unavoidable potentially lethal situations. However, no product can fully protect the user from injury or death in a firefight. The knowing use of <u>SCOPE-LINK</u> products, when a potentially lethal situation could be avoided, will constitute an assumption of the known risks of engaging in a lethal situation.

Never violate these rules. Firearms are lethal and destructive devices. Violation of these warnings or misuse of any SCOPE-LINK product may result in injury or death to the user or to others.

IN OTHER WORDS: USE SOME COMMON SENSE!!!

MOUNTING SOLUTIONS PLUS IS NOT RESPONSIBLE FOR YOUR MIS-USE OF SCOPE-LINK PRODUCTS.

INSTALLATION

SCOPE-LINK bases are easy to install. Provide these instruction to your gunsmith or armorer for installation.

Do not attempt to install these products on your weapons unless you are fully qualified to do so.

Note: Use of Lock-tite is NOT recommended by MSP.

Excess Lock-tite can flow through the Ruger10-22 receiver holes and into the receiver interior, and cause a malfunction. If Lock-tite must be used because of exceptional circumstances, place only small amount of BLUE Lock-tite on the screw threads, wipe off any excess, and re-install the screw.

SHORT BASE INSTALLATION



1. Remove the forward two plug screws.



2. Place the short base aligned with the forward receiver holes. The base will cantilever forward of the receiver end by $\frac{1}{2}$ " for maximum eye relief.



3. Secure the base to the receiver using the 6-48 T10 Torx screws supplied.



Short Base Installation Is Complete




Any standard single mount will fit the short base. A **SPOT** scope on an ARMS mount is shown here using a forward cantilever **PCW** spacer for extra eye relief – all available from MSP



The short base permits other accessories to be mounted in the rear receiver holes. An Eagle rear peep sight is shown here with a BSA HUD style sight shown on the base -- all available from MSP.


FULL LENGTH BASE INSTALLATION



1. Remove all four plug screws.



2. Place the base aligned with the receiver holes.



3. Secure the base to the receiver with the four 6-48 T10 Torx screws supplied.



Full Length Base Installation Complete.



Any dual ring scope can be mounted on the full length base.



Other MSP products for the Ruger 10-22 include the **SIGHTLINK** Fiber-Optic front sight — the only fiber optic 10-22 sight permitting the user to change rods and rod colors any time.

WARRANTY & DISCLAIMER

THERE IS NO WARRANTY, REPRESENTATION OR CONDITION OF ANY KIND FOR *SCOPE-LINK* PRODUCTS; AND ANY WARRANTY, EXPRESS OR IMPLIED, IS SPECIFICALLY EXCLUDED AND DISCLAIMED, INCLUDING THE IMPLIED WARRANTIES OF MERCHANTABILITY AND OF FITNESS FOR A PARTICULAR PURPOSE.

Some states do not allow limitations on implied warranties, so the above limitation may not apply to you.

IT IS AGREED THAT THE LIABILITY OF MOUNTING SOLUTIONS PLUS, AND THE PURCHASER'S SOLE REMEDY, WHETHER IN CONTRACT, UNDER ANY WARRANTY ALLOWED BY STATE LAW, IN TORT (INCLUDING NEGLIGENCE), IN STRICT LIABILITY OR OTHERWISE. SHALL NOT EXCEED THE RETURN OF THE AMOUNT OF THE PURCHASE PRICE PAID BY PURCHASER. OR ALTERNATIVELY REPAIR OR REPLACEMENT OF THE **SCOPE-LINK PRODUCT: AND UNDER NO CIRCUMSTANCES** SHALL MOUNTING SOLUTIONS PLUS BE LIABLE FOR ANY SPECIAL, INCIDENTAL OR CONSEQUENTIAL DAMAGES INCLUDING, BUT NOT LIMITED TO, PERSONAL INJURY, DEATH, PROPERTY DAMAGE, DAMAGE TO EQUIPMENT, LOST PROFITS OR REVENUES, COST OF OBTAINING REPLACEMENTS. OR OTHER ADDITIONAL EXPENSES, EVEN IF MOUNTING SOLUTIONS PLUS HAS BEEN ADVISED OF THE POSSIBILITY OF SUCH DAMAGES. THE LIMITATIONS ON THE PRICE PAID FOR THE PURCHASE OF THIS **SCOPE-LINK** PRODUCT IS A CONSIDERATION IN LIMITING THE LIABILITY OF MOUNTING SOLUTIONS PLUS AND THE PURCHASER'S REMEDIES.

Some states do not allow the exclusion or limitation of incidental or consequential damages, so this limitation or exclusion may not apply to you.

MOUNTING SOLUTIONS PLUS WILL NOT BE LIABLE FOR ANY DAMAGES, LOSSES OR EXPENSES AS A RESULT OF PURCHASER'S NEGLIGENCE, WHETHER DEEMED ACTIVE OR PASSIVE AND WHETHER OR NOT ANY SUCH NEGLIGENCE IS THE SOLE CAUSE OF ANY DAMAGE, LOSS OR EXPENSE. MOUNTING SOLUTIONS PLUS WILL NOT BE LIABLE FOR THE USER'S VOLUNTARY AND KNOWING ASSUMPTION OF THE KNOWN RISKS ATTENDANT TO ANY POTENTIALLY LETHAL SITUATION.

This warranty and disclaimer describes specific legal rights, and you may have other rights which vary from state to state.



and related shooting products are available from:

Mounting Solutions Plus P.O. Box 971202 Miami, Florida 33197

Phone:

1-800-428-9394

or

(305) 253-8393

PLUS

Fax:

(305) 232-1247

<u>www.mountsplus.com</u> <u>www.scopelink.biz</u>



